


IN THE GARDEN WITH NEUTROG

Protect and renew is the theme for January. It is the best time of year to cast a critical eye over your garden and determine areas that need assistance to cope with the summer conditions. It is also an ideal time to set your gardening resolutions in celebration of the New Year!

JANUARY BIRTH FLOWERS



CARNATIONS

Available in a range of colours and patterns, carnation is the perfect flower to celebrate all those born in January.

Carnations can be grown in an assortment of areas, including pots, so long as the soil is well drained and enriched with **Seamungus** prior to planting.

Once established, feed with **Sudden Impact for Roses** pellets or Advanced Biological Formula every eight weeks.



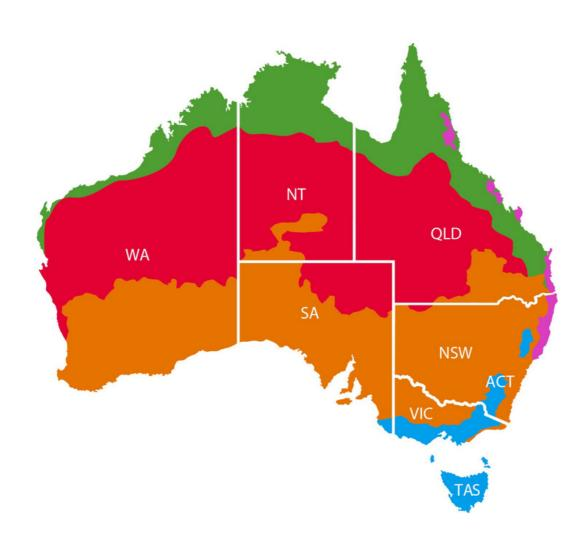
HIBBERTIA

Hibbertia is a genus of Australian native flowering shrubs and groundcovers.

Hibbertia will settle in well is **Seamungus** is incorporated throughout the soil when planting. There are many varieties to choose from, and they will reward you with a great floral display.

Choose a sunny, well-draining position and once established, fertilise with **Bush Tucker** pellets or Advanced Biological Formula.

JANUARY PLANTING GUIDE



COOL ZONE: Melbourne, Tasmania and Cool Highlands

FRUIT & VEGETABL	.ES	HERBS	FLOWERS
Beans Beetroot Broccoli Brussels Sprouts Carrot Cauliflower Celeriac Chinese Cabbage Corn Cress	Kohlrabi Leek Lettuce Parsnip Peas Radish Silver Beet Swede Turnip Warrigal Greens	Basil Chervil Chive Dill Fennel Mustard	Alyssum Bergamot Billy Buttons Chrysanthemum Coleus Echinops Everlasting Daisy Hollyhock Viola Wallflower

WARM ZONE: Sydney, Perth, Adelaide and Inland NSW/VIC

FRUIT & VEGETABLES		HERBS	FLOWERS
Artichoke Beans Beetroot Bitter Melon Broccoli Brussels Sprouts Carrot Cauliflower Celery Chinese Cabbage Corn Cress	Cucumber Dragon Fruit Eggplant Leek Lettuce Parsnip Radish Rhubarb Silver Beet Swede Turnip Zucchini	Basil Chervil Chive Dill Mustard Parsley	Ageratum Alyssum Amaranth Bergamot Billy Buttons Black Eyed Susan Butterfly Bush Chrysanthemum Coleus Echinops Everlasting Daisy

HOT ZONE: Arid or Outback Areas including Geraldton, Warburton and Mt Isa

FRUIT & VEGETABLES	HERBS	FLOWERS
Tomato		Sunflower
Zucchini		Zinnia

TROPICAL ZONE: Broome, Darwin and Townsville

FRUIT & VEGETABLE	ES	HERBS	FLOWERS
Capsicum Cauliflower Chilli Corn Cress Dragon Fruit	Eggplant Radish Rockmelon Sweet Potato	Basil Chive Mustard	Aster Celosia Coleus Gladiolus Impatiens Zinnia

FRUIT & VEGETABLI	ES	HERBS	FLOWERS
Artichoke Bean Bitter Melon Capsicum Carrot Cauliflower Chilli Chinese Cabbage Corn Cress Cucumber Dragon Fruit Eggplant	Leek Lettuce Radish Rhubarb Rockmelon Silver Beet Swede Sweet Potato Tomato Turnip Watermelon Zucchini	Basil Chive Ginger Mustard Turmeric	Ageratum Alyssum Aster Celosia Chrysanthemum Coleus Cornflower Impatiens Marigold Salvia Sunflower Verbena Zinnia

JANUARY FERTILISING GUIDE



Year round fertilising for year round health Like humans and animals, plants require regular feeding throughout the year – at least once in each season.

Happy, healthy, well nourished plants are more resistant to pests, diseases, heat stress and frost.



ALL PLANTING

Neutrog's planting 'trifecta' is ideal for all planting situations, particularly this time of year.

Incorporate **Seamungus** into the soil prior to planting, and water in well with **GOGO Juice**. Once the plants are in, mulch with **Whoflungdung** to retain moisture and protect the soil and roots from the summer sun.







WATER

Keep your plants hydrated throughout summer. You are better off watering your garden less often and for longer to give the soil and roots a good soak.

Consider an application of **GOGO Juice** to increase your gardens resilience against heat stress and diseases.





ROSES

Feed your roses towards the end of January with **Sudden Impact for Roses** pellets or
Advanced Biological Formula in preparation for their autumn flush of flowers.







LAWN

Follow the same watering principle for your lawn as well – water less often and for longer to ensure the water goes well beneath the canopy.



An application of Sudden
Impact for Lawns Advanced
Biological Formula will
produce a quick, green result, or
Seamungus Lawn for full
protection throughout January.





INDOOR PLANTS

Don't let your indoor plants dry out this summer!

If you plan to go away this month, be sure to give them a good drink and feed with **Strike Back for Orchids Advanced Biological Formula** before you go, and position them where they won't wilt or burn.

F. M. Walles





FERNS

Ferns and shade loving plants will benefit from an application of **Seamungus** pellets or Advanced Biological Formula this month.







MULCHING

If you haven't already, now is the time to mulch with **Whoflungdung**.


This will regulate the soil temperature, encourage earthworm activity, and add plenty of organic material into the soil.



POTTED PLANT FERTILISING GUIDE

Confused about exactly how much fertiliser to apply to your potted plants?

All potted plants will benefit from year round fertilising to keep them thriving throughout each season. Application rates differ depending on the size of the pot you are using, so to make it easier for you, Neutrog have put together the basic guide below.



KEEP IN TOUCH

Stay in the loop with all things Neutrog by following our Facebook and Instagram pages. We are always posting about seasonal gardening and fertilising tips to help you on your gardening journey.

Also, stay tuned for the New Year 2023 Highlights Edition of our newsletter, due in your inbox on the 1st January 2024!

Learn more about the products mentioned in this guide by visiting our website.